EXACTECH **KNEE** *Performance over time.*





Comprehensive Knee System



Surgeon focused. Patient driven.™

Performance Over Time.

It has often been said that the overall longevity of a total knee implant is attributed to the combination of excellent design and materials.

The Exactech Comprehensive Knee System

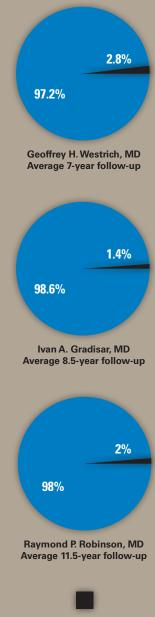
offers a platform of implants, instruments and technology for partial, primary and revision total knee replacement. With a design developing for more than four decades and excellent clinical and laboratory results, surgeons can have confidence in a knee system that continues to demonstrate *performance over time.*¹

Clinical Outcomes

Surgeons around the world continue to document excellent long-term clinical results²⁻⁴ with the Optetrak[®] family of products.

Clinical Lineage

The advancements in each successive design have been driven by the goal of improving clinical outcomes, all while maintaining the patented design and proprietary materials that have been proven over the years.¹



Reoperative Rate

Proprietary Materials.

Exactech's proprietary net compression molded polyethylene inserts are designed to minimize surface damage and wear, and ultimately improve the longevity of the knee prosthesis.

Consistent Consolidation

Exactech's proprietary net compression molding process is proven to yield consistent consolidation, resulting in uniform material properties, smooth articular surface and oxidation resistance.

Superior Wear Characteristics

Extensive testing and clinical results demonstrate Exactech's polyethylene excellent wear characteristics without requiring the need for post-consolidation treatments.^{5,6} Optetrak has documented volumetric wear of 1.46 mg/MC, which is approximately six times less wear than the preceding design.⁶

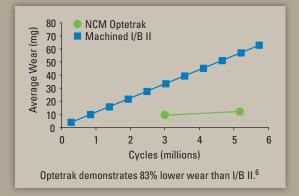
Fracture Toughness

The NCM inserts maintain oxidation resistance and fracture toughness by being sterilized in a vacuum package with a low dose of gamma irradiation (2.5-4 Mrad).



Uniform consolidation that is free of voids forms natural resistance to oxidation.

Optetrak demonstrates lower wear compared to the earlier design.



Patented Design.

5

Building on a clinically recognized knee lineage, Exactech Knee has continued to evolve while maintaining its proven design principles.⁴

Minimized Contact Stress

Exactech maintains a femoral-tibial congruency ratio of 0.96,⁷ which reduces contact stresses and lowers the potential for surface damage and wear, ultimately improving the longevity of the prosthesis.

Enhanced Patella Tracking

Exactech's patella and femoral components are designed to allow natural patella tracking during flexion and extension resulting in reduced contact stress, patella dislocation, patella clunk and retinacular strain.⁸⁻¹⁰

Tibial Tray Locking Mechanism

The system's tibial components are designed to minimize backside wear and component disassociation while providing the flexibility to optimize tibial bone coverage and balance flexion and extension gaps.

Tibial Up- and Down-Sizing

The system's tibial up- and down-sizing helps maintain excellent congruency between the femoral component and polyethylene insert as a matched pair, with a same-size, up-size, and down-size tibial tray options.




The implant system offers improved congruency and patella tracking.



Tibial locking mechanism reduces insert motion and disassociation.

Tibial up- and down-sizing maintains congruency throughout the sizes.



Intra-operative Flexibility.

7

The Exactech Knee System provides intra-operative flexibility for simple conversion with a modern, easy-to-use system of implant options.

Posterior Stabilized

The PS system removes 30 percent less bone than a traditional notch resection¹¹ and is designed to maximize stability and range of motion while providing surgeons an easier, faster and more consistent notch preparation.

Cruciate Retaining

The CR system offers a unique surgical technique and implant system that maintains the anatomical integrity of the posterior cruciate ligament. A selection of tibial inserts with varying posterior tibial slopes allows surgeons to balance flexion-extension gaps independently without additional bone resections.

Additional Constraint Options

Exactech's constrained inserts (PSC, CRC) allow surgeons to easily transition to increase constraint without additional bone preparation.

Constrained Condylar

The Exactech revision system delivers a high-performance portfolio of implants and instruments for reproducible results in a streamlined revision procedure. The comprehensive system offers implant choices orthopaedic surgeons need to address the unique challenges in revision total knee arthroplasty. Traditional Box Resection

Optetrak Logic's Notch Resection

Exactech's approach removes 30 percent less bone compared to traditional box resections.¹¹



Optetrak Logic CR tibial inserts offer varying posterior slopes that help balance the gaps.



Optetrak Logic PS Constrained (PSC) tibial inserts are available when increased varus/valgus and rotational constraint is required from the implant.



Optetrak Logic CR Constrained (CRC) tibial inserts provide additional anterior/posterior constraint in the absence of a well functioning PCL.

Reproducibility.

The Exactech Knee system offers personalized surgical workflows that allow for reproducibility and efficiency in your operating room.

Guided Personalized Surgery

Customized for surgeon preferences, ExactechGPS[®] Guided Personalized Surgery uses surgeon- and engineer-driven principles to merge sophisticated technology with innovative instrumentation for a realtime patient-specific solution to achieve reproducible outcomes, cases after case.

Intuitive Instrumentation

Exactech provides a comprehensive range of instrumentation options for patella, posterior referencing and ligament balancing. Exactech's Low Profile Instrumentation (LPI®) system of user-friendly instruments features an innovative layout that organizes the instruments with the surgeon's technique in mind and a modular case design that reduces the number of required instruments. Trials and other instruments are grouped by size in modular half trays, enabling instruments to be customized for a specific patient.



Control your destination. ExactechGPS – advanced surgical technology at your fingertips.



Intuitive instrumentation provides modularity and supports a streamlined technique.



Logic LPI size-specific instrument trays.

References

- 1. Data on file at Exactech, Inc. Exactech Knee Literature Review.
- Robinson RP, Green TM. Eleven-year implant survival rates of the all-polyethylene and metal-backed modular Optetrak posterior stabilized knee in bilateral simultaneous cases. J Arthroplasty. 2011 Dec;26(8):1165-9.
- Edwards J, Gradisar I Jr, Nadaud M, Kovacik M, Askey M. Eight and one-half year clinical experience with the Optetrak total knee prosthesis. Presented at the American Academy of Orthopaedic Surgeons. February 2004.
- Ehrhardt J, Gadinsky N, Lyman S, Markowicz D, Westrich G. Average 7-year survivorship and clinical results of a newer primary posterior stabilized total knee arthroplasty. *HSS J.* 2011 Jul;7(2):120-4. doi: 10.1007/s11420-011-9196-1. Epub 2011 Apr 13.
- Furman, B.D., Bhattacharyya, S., Li, S. A Comparison of Degradation of UHMWPE for Shelf Aged and Implanted UHMWPE Components. Trans. 27th Ann. Meeting Soc. Biomaterials, 459, 2001.

- Abdeen AR, Collen SR, Vince KG. Fifteen-year to 19-year follow-up of the Insall-Burstein-1 total knee arthroplasty. J Arthroplasty. 2010 Feb;25(2):173-8. Epub 2009 Feb 5.
- Bartel DL, Bicknell VL, Wright TM. The Effect of Conformity, Thickness, and Material on Stresses in Ultra-High Molecular Weight Components for Total Joint Replacement. *J Bone Joint Surg.* 1986;68-A(7):1041-1051.
- Petty RW. Caveats in patello-femoral design. Presented at the 10th Annual Meeting, Current Concepts in Joint Replacement, Orlando, FL. 1994.
- Robinson RP. Comparison of clinical results of the third, fourth, and fifth generations of the Hospital for Special Surgery prosthetic knee implant. Presented at the Pennsylvania Orthopaedic Society, Fall 1999. Farmington, PA.
- Sculco TP. The significance of patellar clunk: how loud the sound! Presented at Current Concepts in Joint Replacement, Winter 1999.
- Data of file at Exactech. 051K. Intercondylar Femoral Notch Preparation for Posterior Stabilized Knee Arthroplasty – Volumetric Bone Resection According to Two Methods.

The products discussed herein may be available under different trademarks in different countries. All copyrights, and pending and registered trademarks, are property of Exactech. This material is intended for the sole use and benefit of the Exactech sales force and physicians. It should not be redistributed, duplicated or disclosed without the express written consent of Exactech. ©2015 Exactech. 712-25-20 Rev.E 1215

Exactech is proud to have offices and distributors around the globe. For more information about Exactech products available in your country, please visit www.exac.com



GLOBAL HEADQUARTERS 2320 NW 66TH COURT GAINESVILLE, FL 32653 USA

+1 352.377.1140
+1 800.EXACTECH
+1 352.378.2617
www.exac.com